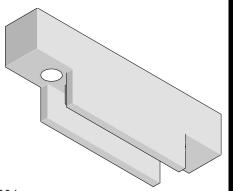


SCA-2 Press-Fit Receptacle (80 Circuit) Upper Alignment Tool Order No. 62100-2602



FEATURES

- This tool is intended to insert the SCA-2 Press-Fit Receptacle.
- For lower alignment tooling (PCB support), see Molex part number 62100-2601.

SCOPE

<u>Products</u>: 1.27mm (.050") Pitch SCA-2 Receptacle, Press-Fit Assembly, **73826 Series** (80 Circuits) See Product List below for specific part numbers.

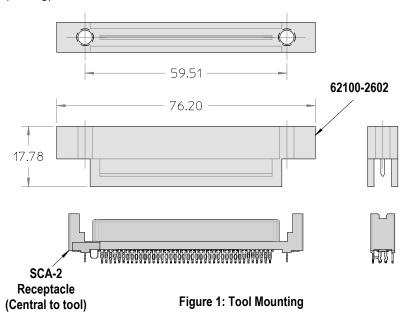
Product List

The following is a partial list of the product order numbers and their specifications this tool is designed to run. Updates to this list are available on www.molex.com.

Series No.	Assembly Order Number			
73826	73826-0001	73826-0003	73826-5001	73826-5003

Tool Setup

- 1. Mounting holes (M5 threaded) are provided in the tool for attachment to a (customer-provided) tooling plate. For mounting dimensions, see Figure 1.
- 2. The Upper Alignment Tool must be mounted such that it is central to the receptacle.
- 3. The tooling plate must be of sufficient thickness to support the maximum insertion force for this connector, approximately 600 lbs (270 kg).



Doc No: ATS-621002602 Rel Revision: A Re

Release Date: 04-21-09 Revision Date: 04-21-09

Tool Operation

- 1. Position the PCB above the Lower Alignment Tool (62100-2601); ensuring the tool does not block any of the holes in the PCB.
- Place the SCA-2 Receptacle in the PCB hole pattern by hand. Make sure all pins have entered the holes.
- 3. Using the Upper Alignment Tool and a suitable press, insert the receptacle in the PCB until there is less than 0.005" (0.13mm) clearance between the bottom of the receptacle housing and the surface of the PCB. See Figure 2.

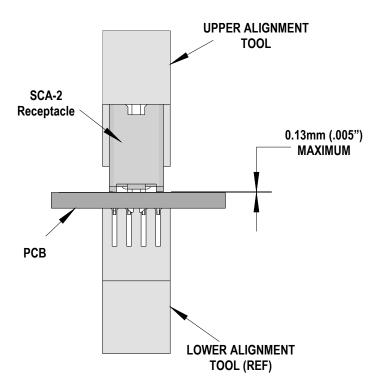


Figure 2: INSERTION DETAILS

CAUTION: Molex application tooling specifications are valid only when used with Molex connectors and tooling.

Contact Information

For more information on Molex application tooling please contact Molex at 1-800-786-6539.

Americas Headquarters Lisle, Illinois 60532 U.S.A. 1-800-78MOLEX amerinfo@molex.com Far East North Headquarters Yamato, Kanagawa, Japan 81-462-65-2324 feninfo@molex.com Far East South Headquarters Jurong, Singapore 65-6-268-6868 fesinfo@molex.com European Headquarters Munich, Germany 49-89-413092-0 eurinfo@molex.com Corporate Headquarters 2222 Wellington Ct. Lisle, IL 60532 U.S.A. 630-969-4550 Fax: 630-969-1352

Visit our Web site at http://www.molex.com

Doc No: ATS-621002602 Release Date: 04-21-09 **UNCONTROLLED COPY**Revision: A Revision Date: 04-21-09